RESIDENTIAL RESEARCH RESIDENTIAL DEVELOPMENT LAND INDEX Knight Frank



Results for Q3 2011

The pace of growth in the value of brownfield land in urban areas across England slipped in Q3 at the fastest pace since the end of last year, resulting in the first annual decline in prices since late 2009

Prices of English greenfield land remained unchanged on the quarter after a 1.3% drop in Q2, while annual growth slowed to 1%

Supply is beginning to outpace demand in some areas, although competition remains strong for the very best sites

Average English residential land values are more than 40% lower than their peak at the end of 2007

The two-speed market: North-South divide widens for residential development land

Gráinne Gilmore, Head of UK Residential Research at Knight Frank, says:

"Demand for residential land remained strong for desirable locations, especially in the South of England, but slowed in the North, resulting in a slight slowdown in the overall demand for land across the country. In some marginal areas, especially in the North of England, the appetite for sites is negligible. Some sites are simply not viable given the state of the local housing market."

"Supply of land outside London rose by 9% over the quarter, while demand increased by 3%."

"The differential between the markets for land in the best locations and land which is poorly situated continues to widen, with agents reporting that the difference between demand levels and pricing can vary from road to road in some areas." "The very best schemes, including prime sites in and around market towns, especially in the South are still attracting interest and there is stiff competition between bidders. But poorly-located land is now available at heavily reduced prices."

"Funding remains an issue, putting larger housebuilders, who have better access to credit, at an advantage."

"The economic gloom has also taken a toll on the market, particularly in regions which have seen a large rise in unemployment, as have the continued constraints in the mortgage market, with many first-time buyers cut off from accessing home loans unless they have a large deposit. The confusion over the planning regime is also having an impact on the market and will likely continue to do so until the rules become clearer."

English Urban land prices Annual change

Figure 1

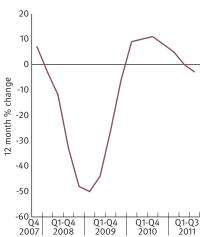
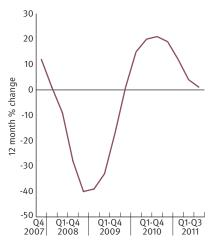


Figure 2 English Greenfield land prices Annual change



Gráinne Gilmore Head of UK Residential Research +44 (0)20 7861 5102 grainne.gilmore@knightfrank.com

Source: Knight Frank Residential Research

Source: Knight Frank Residential Research



Data digest

Knight Frank Residential Development Land

The Knight Frank Land team identifies and arranges the sale and acquisition of properties and building land with development potential on behalf of land owners and developers across the UK. The team works with a wide spectrum of clients including institutions, Government agencies, local councils, private land owners, charities and the house building industry.

Knight Frank Residential Development Land Index

		England Urban Land	England Greenfield Land
Quarterly Change	2008 Q1	-7.7%	-7.0%
	2008 Q2	-8.2%	-7.7%
	2008 Q3	-22.8%	-18.1%
	2008 Q4	-19.8%	-14.1%
	2009 Q1	-11.6%	-6.3%
	2009 Q2	2.7%	1.6%
	2009 Q3	1.2%	1.7%
	2009 Q4	2.1%	4.0%
	2010 Q1	2.6%	6.6%
	2010 Q2	3.7%	6.1%
	2010 Q3	2.5%	3.0%
	2010 Q4	-1.0%	2.0%
	2011 Q1	-0.4%	0.4%
	2011 Q2	-0.6%	-1.3%
	2011 Q3	-1.0%	0%
Annual Change	2008 Q1	-3%	1%
	2008 Q2	-12%	-9%
	2008 Q3	-33%	-28%
	2008 Q4	-48%	-40%
	2009 Q1	-50%	-39%
	2009 Q2	-44%	-33%
	2009 Q3	-26%	-17%
	2009 Q4	-6%	1%
	2010 Q1	9%	15%
	2010 Q2	10%	20%
	2010 Q3	11%	21%
	2010 Q4	8%	19%
	2011 Q1	5%	12%
	2011 Q2	0%	4%
	2011 Q3	-3%	1%

Who is selling?

"Public sector bodies remain the primary sellers across the country, but speculative land investors and private land owners were also active during the quarter, especially in the East Midlands."

Who is buying?

"Residential developers and housebuilders remained key buyers across the UK, although housing associations also stepped up their activity in the West Midlands between June and September."

Outlook:

"Land values are expected to remain broadly stable during the year, with a modest 2% drop forecast for urban land values outside the M25. Greenfield land values are tipped to rise by 3% next year."

Residential Research

Gráinne Gilmore Head of UK Residential Research +44(0)20 7861 5102 grainne.gilmore@knightfrank.com

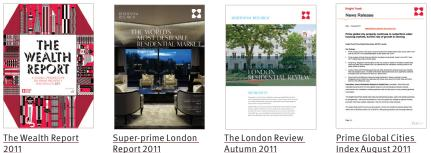
Press Office

Rosie Cade +44 (0)20 7861 1068 rosie.cade@knightfrank.com



Global Briefing or the latest news, views and analysis on the world of prime property, visit KnightFrank.com/GlobalBriefing

Recent market-leading research publications



Report 2011

Autumn 2011

© Knight Frank LLP 2011 - This report is published for general information only. Although high standards have been used in the preparation of the information, analysis, views and projections presented in this report, no legal responsibility can be accepted by Knight Frank Residential Research or Knight Frank LLP for any loss or damage resultant from the contents of this document. As a general report, this material does not necessarily represent the view of Knight Frank LLP in relation to particular properties or projects. Reproduction of this report in whole or in part is allowed with proper reference to Knight Frank Residential Research. Knight Frank LLP is a limited liability partnership registered in England with registered number OC305934. Registered office: 55 Baker Street, London, W1U 8A

Knight Frank Research Reports are available at www.KnightFrank.com/Research